

# Daily Derivatives & Market Report

#### **CONTENTS**

Page No.	Particulars
2	Market Summary
3	Nifty Futures – Derivatives Snap
4	Bank Nifty Futures – Derivatives Snap
5	Activity in Nifty Options
6	What do Nifty Technical suggest
7	Derivative Analysis
8	Disclaimer

# Index Trend Analysis

Pivot(Daily)	Close	S2	S1	Pivot	R1	R2	Daily	Weekly	Monthly
Nifty	12038	11933	11985	12059	12111	12185	Buy	Buy	Buy
Sensex	40821	40474	40648	40884	41058	41294	Buy	Buy	Buy
Nifty Futures	12099	11965	12032	12085	12152	12205	Buy	Buy	Buy
Bank Nifty	31718	31294	31506	31678	31891	32063	Buy	Buy	Buy
CNX IT	14922	14656	14789	15001	15134	15346	Sell	Sell	Neutral
CNX Midcap	16915	16709	16812	16992	17095	17274	Neutral	Neutral	Neutral
CNX Small Cap	5721	5669	5695	5736	5762	5802	Buy	Neutral	Neutral



#### Market Summary

Domestic Indices	Close	Points	% Chg
SENSEX	40821.3	-67.93	-0.17
NIFTY	12037.7	-36.05	-0.30
MIDCAP	14793.8	-117.1	-0.79
SMLCAP	13411.3	-50.9	-0.38
BSEFMC	11763.0	6.85	0.06
AUTO	18131.3	-192.5	-1.05
POWER	1917.0	-18.58	-0.96
REALTY	2137.38	-20.94	-0.97
BSE IT	14785.7	-180.8	-1.21
BANKEX	35955.3	239.5	0.67
OILGAS	15044.7	-82.17	-0.54
METAL	9611.8	-78.78	-0.81

Currency Futures	Close	Pre. Pts	% Chg
27-Nov-19 EUR-INR	78.73	-0.24	-0.31
27-Nov-19 USD-INR	71.50	-0.23	-0.32
27-Nov-19 GBP-INR	91.95	-0.42	-0.45
27-Nov -19 JPY-INR	65.61	-0.30	-0.45

Advance/ Decline	Adv	Dec	Un Ch.
NSE	750	1096	108
BSE	1081	1451	175

FII/DII Capital Mkt*	Buy	Sell	Net
FII	39885	35208	4678
DII	5502	9744	(4242)

\*NOTE: - FII AND DII data figure is provisional

### Market Commentary

Indian equity bourses gave up all of their gains on Tuesday to end on lower note. Markets made a fabulous start, aided with Union Minister Nitin Gadkari's statement that the government is in the process of launching 'Digital data based credit ratings' of Micro, Small and Medium Enterprises, to help entrepreneurs to get bank loans on the basis of these credit ratings. Firm trade persisted for the most part of the session, amid a report stating that Prime Minister Narendra Modi is finally attempting to overhaul India's most controversial labour laws to attract investment and make it easier to do business in a country where changing archaic rules is a challenge for any government.

On the global front, European markets were trading in red, after Finland's jobless rate rose in October after easing in the previous month. The data from Statistics Finland showed that the jobless rate for the 15 to 74 age group rose to 6.2 percent in October from 5.9 percent in September. Asian markets ended lower, as Taiwan's industrial production fell for a second consecutive month in October and at the sharpest rate in seven months. The figures from the Ministry of Economic Affairs showed that industrial production declined 2.92 percent year-on-vear in October. following a 0.68 percent fall in September.

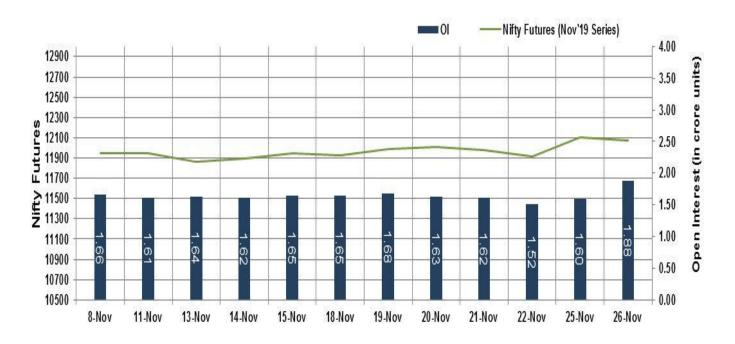
#### Market Turnover & FII Derivative Data

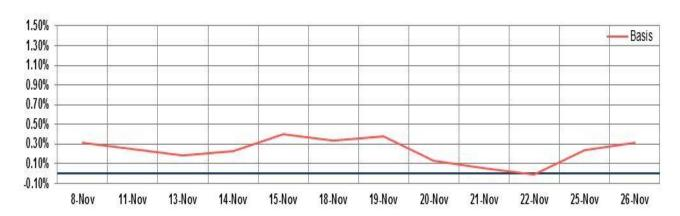
Market TO	Current	Previous	Net%
BSE CASH	2569	2478	4
NSE CASH	82984	36334	128
NSE FO	1391010	1097584	27

FII Derivatives	Buy	Sell	Net
Ind. Futures	11289.1	7355.01	3934
Ind. Options	176210	174436	70
Stk. Futures	21653	21305	(777)
Stk. Options	4509.73	4610.19	(100)



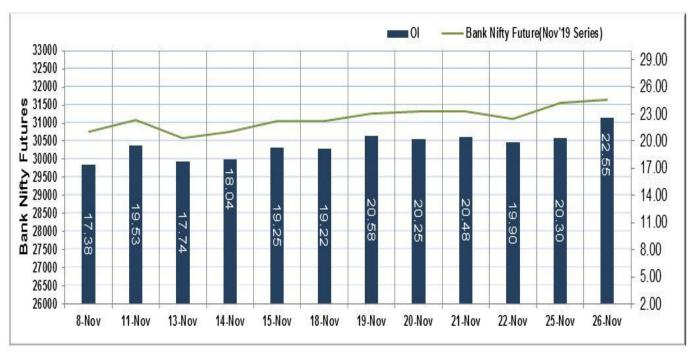
## Nifty Futures

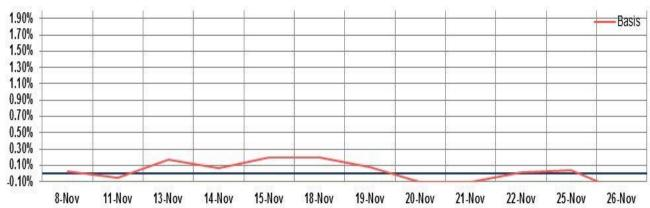






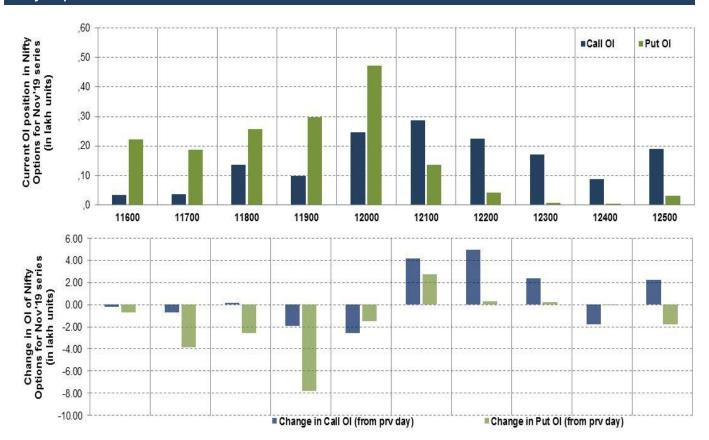
## Bank Nifty Futures







### Nifty Options



Note – Change in OI of Nifty Options refers to change from previous trading day Source-NSE, SIHL Derivatives Research (Institutional Equities)

- → Among Nifty calls 12,100 SP from the Nov month expiry was the most active call with an addition of 0.42 million in open interest.
- → Among Nifty puts, 12,000 SP from the Nov month expiry was the most active put with a reduction of 0.15 million open interests.
- → The maximum OI outstanding for Calls was at 12,100 SP (2.87mn) and that for Puts was at 12,000 SP (4.72mn)



### Nifty Technical & Indices Levels



Nifty Cash prices have settled at 12037.7 down by 0.30 percent from the previous close. On the upper side it has resistance of 12100 and 12150 levels, while lower side it has support of 12000 and 11950 levels. Intraday traders should be cautious and take position accordingly.



#### Disclaimer:

The Information provided by SMS or in newsletter or in any document has been prepared by Shah Investor's Home Ltd (SIHL). The Information provided by SMS or in newsletter does not constitute an offer or solicitation for the purchase or sale of any financial instrument or as an official confirmation of any transaction. The information contained herein is from publicly available data or other sources believed to be reliable, but we do not represent that it is accurate or complete and it should not be relied on as such. SIHL or any of its affiliates/ group companies shall not be in any way responsible for any loss or damage that may arise to any person from any inadvertent error in the information contained in this report or SMS. This Information provided by SMS, reports or in newsletter is provided for assistance only and is not intended to be and must not alone be taken as the basis for an investment decision. The user assumes the entire risk of any use made of this information. Each recipient of this Information provided by SMS, report or in newsletter should make such investigation as it deems necessary to arrive at an independent evaluation of an investment in the securities of companies referred to in this information provided by SMS, report or in newsletter (including the merits and risks involved), and should consult his own advisors to determine the merits and risks of such investment. The investment discussed or views expressed may not be suitable for all investors. This information is strictly confidential and is being furnished to you solely for your information.

The information should not be reproduced or redistributed or passed on directly or indirectly in any form to any other person or published, copied, in whole or in part, for any purpose. The information provided by report or SMS is not directed or intended for distribution to, or use by, any person or entity who is a citizen or resident of or located in any locality, state, country or other jurisdiction, where such distribution, publication, availability or use would be contrary to law, regulation or which would subject SIHL and affiliates/ group companies to any registration or licensing requirements within such jurisdiction. The distribution of this Information provided by SMS or in newsletter in certain jurisdictions may be restricted by law, and persons in whose possession this Information provided by SMS or in newsletter comes, should inform themselves about and observe, any such restrictions. The information given or Information provided by SMS, report or in newsletter is as of the date of the issue date of report or the date on which SMS provided and there can be no assurance that future results or events will be consistent with this information. This information is subject to change without any prior notice. SIHL reserves the right to make modifications and alterations to this statement as may be required from time to time. However, SIHL is under no obligation to update or keep the information current.

Nevertheless, SIHL is committed to providing independent and transparent recommendation to its client and would be happy to provide any information in response to specific client queries. Neither SIHL nor any of its affiliates, group companies, directors, employees, agents or representatives shall be liable for any damages whether direct, indirect, special or consequential including lost revenue or lost profits that may arise from or in connection with the use of the information. Past performance is not necessarily a guide to future performance. The disclosures of interest statements incorporated in the Information provided by SMS, report or in newsletter are provided solely to enhance the transparency and should not be treated as endorsement of the views expressed in the report. The analyst for this report certifies that all of the views expressed in this report accurately reflect his or her personal views about the subject company or companies and its or their securities, and no part of his or her compensation was, is or will be, directly or indirectly related to specific recommendations or views expressed in this report.

#### About Us:

Shah Investor's Home Ltd (SIHL) is an ISO 9001:2008 Certified financial Services Company established in 1994 at Ahmadabad, Gujarat. Customer satisfaction is guaranteed through our diversified product portfolio, professional management and customer first attitude. SIHL was the first broking house in Gujarat with membership in National Securities Depository Ltd (NSDL) and was the first broking name providing services in NSE F&O in Ahmedabad. Today, SIHL ranks among the top most players in Gujarat in retail stock broking area with 45 branches, 350 franchisee across India and providing service to more than 1,25,000 clients.